

Loading:

6"

SR



Mon- Thu 0700-1500 2100 -0700 0700-1500

Tata Steel Tubes, Corby Collection Plan

PPE Requirements:









Additional Information:





Reporting/Arrival:



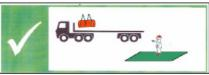




Site entrance

Loading/Securing:

Stand in green area during loading



Stop at weigh bridge

Follow directions to loading point

DOORS MUST BE KEPT CLOSED WHEN DRIVING ON SITE







Straps LC 2000 daN

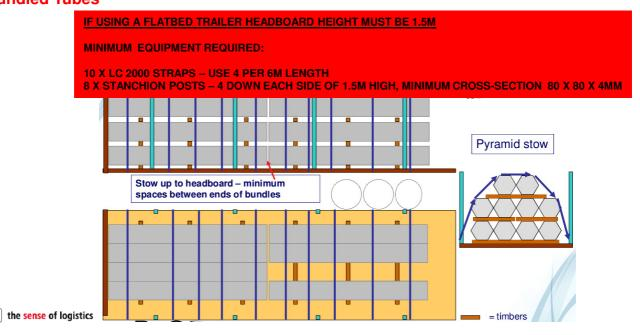








LOADS MUST BE SECURED IN THE LOADING BAY - PLEASE HAVE STRAPS READY BEFORE ENTERING THE BAY **Bundled Tubes**





Loading:

6"

SR



Mon- Thu 0700-1500 2100 -0700 Fri 0700-1500

Tata Steel Tubes, Corby Collection Plan

PPE Requirements:



Additional Information:









Reporting/Arrival:





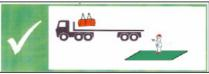


Follow directions to

loading point

Site entrance

Stand in green area during loading



Stop at weigh bridge

DOORS MUST BE KEPT CLOSED WHEN





Straps LC 2000 daN

Loading/Securing:







NOT WORN

LOADS MUST BE SECURED IN THE LOADING BAY – PLEASE HAVE STRAPS READY BEFORE ENTERING THE BAY

